

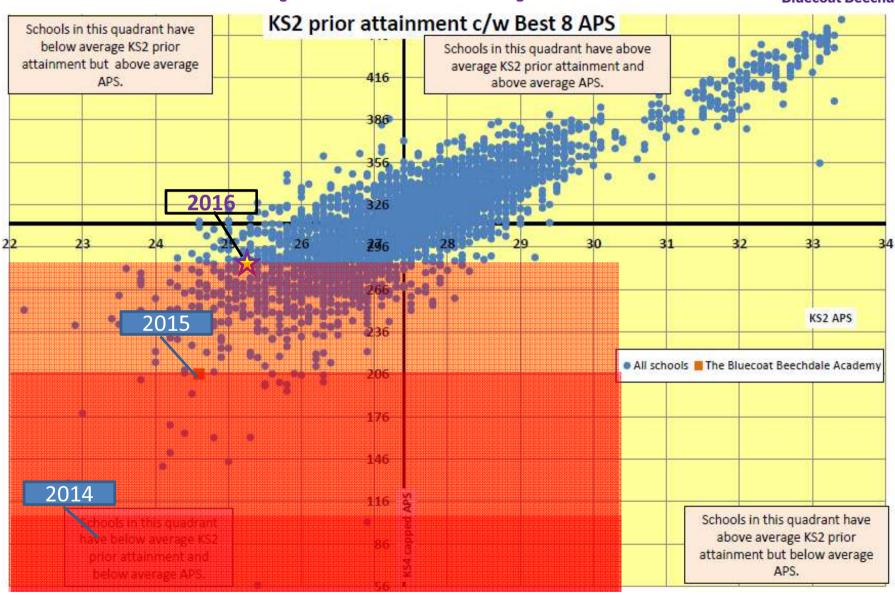


Bluecoat Beechdale Academy

Believe, Belong, Achieve

BBA 2015 (and 2016)









Context - Deprivation

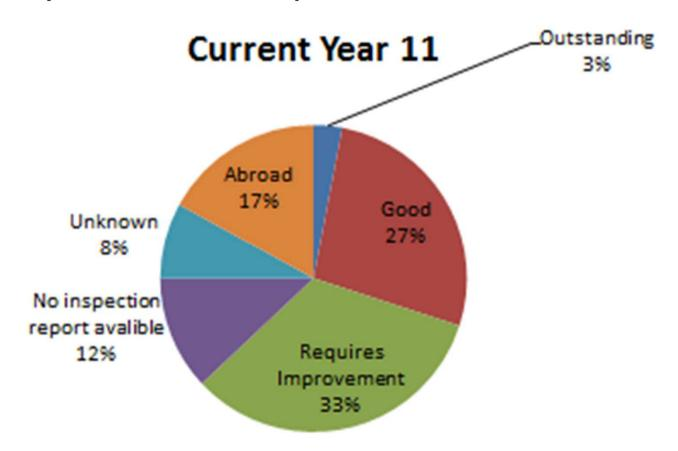
BBA serves some of the most deprived students:

Home Area Deprivation Rank	BBA	BA	Nottingham
Most deprived 10%	69.0%	31.9%	43.0%
Most deprived 5%	53.1%	18.2%	23.6%
Most deprived 1%	20.5%	4.7%	4.9%





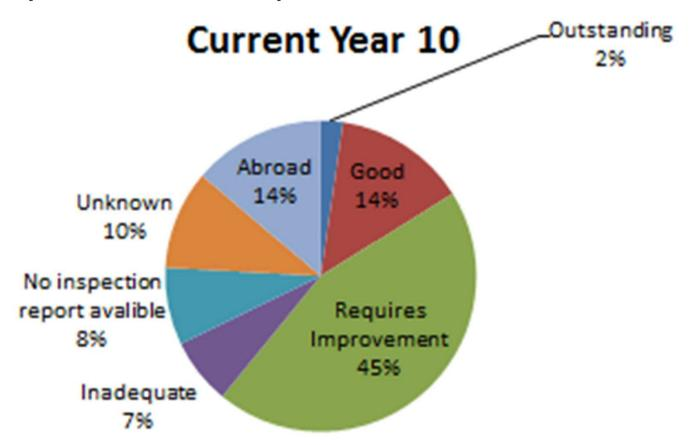
Primary Education Experiences







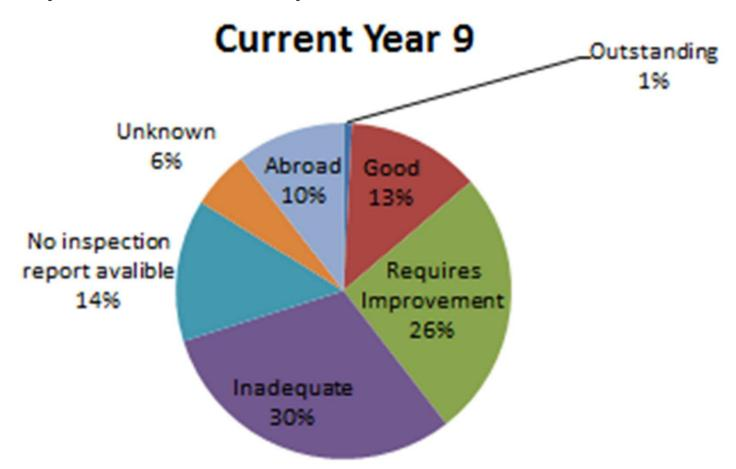
Primary Education Experiences







Primary Education Experiences

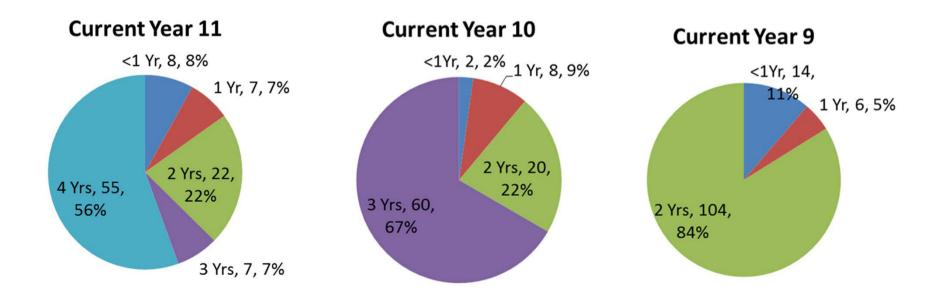






Stability (rather <u>in</u>stability or "Churn")

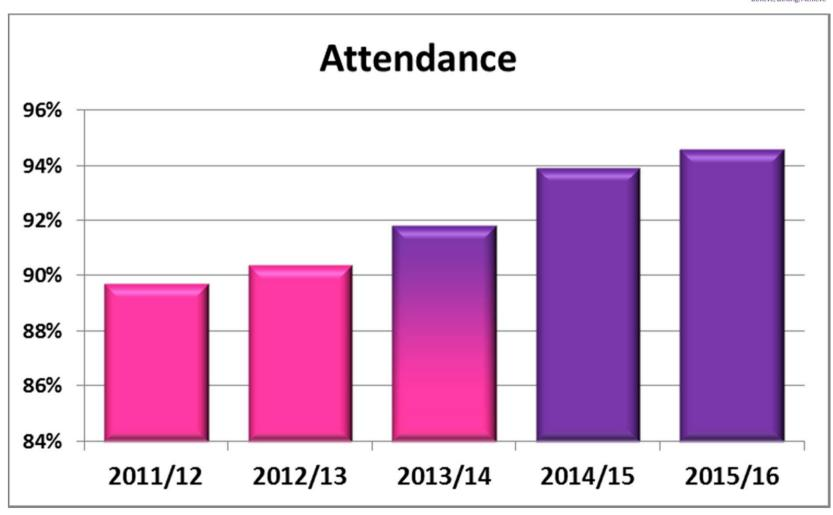
The charts below show how long students have been educated on the BBA site:



Students are Believing

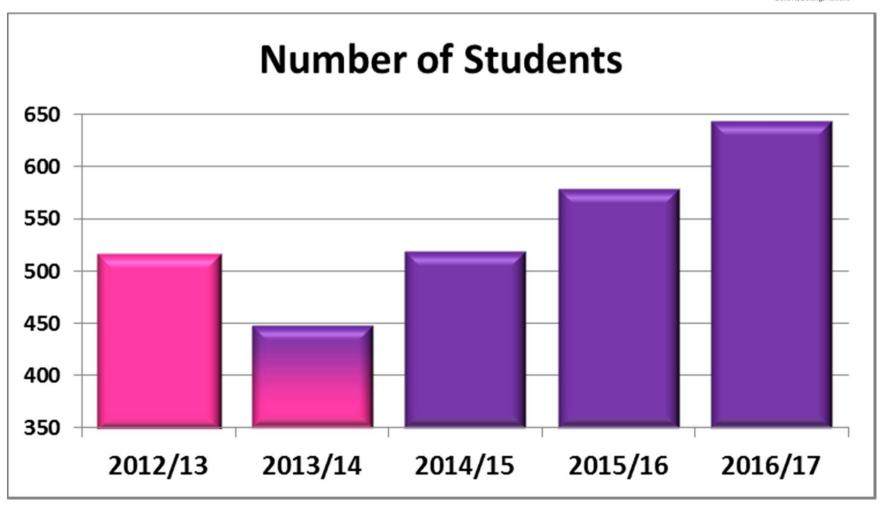


Believe, Belong, Achieve



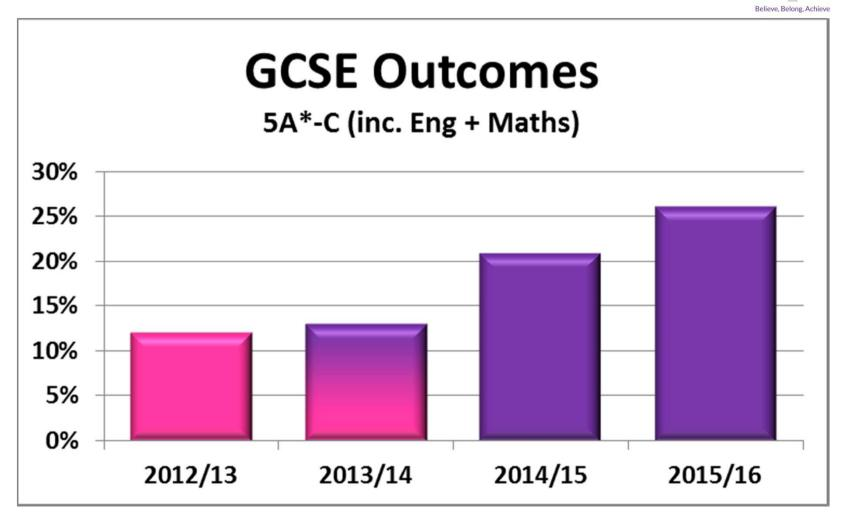
More are Belonging





More are Achieving!





3 Year Trend



	2014	2015	2016
5+ A*- C (inc. E & M)	12.6%	20.9%	26.2%
5+ A*- G	67.0%	76.9%	94.0%**
Capped APS	190.9	205.7	281.8
Value Added APS	-78.4	-83.3	-19

[** The national average for 5+ A*- G in 2015 according to RAISEonline was 93%]

3 Year Trend



Average Attainment 8 score per student	2014	2015	2016
Attainment 8	2.8	3.0	4.2
Mathematics Element	3.3	3.1	3.9
English Element	3.4	3.4	4.1
Ebacc Element	1.6	2.1	3.6
Other Element	3.4	3.6	5.1

[To aid understanding of this measure: G(1), F(2), E(3), D(4), C(5) etc]





Believe, Belong, Achieve

Average Attainment 8 score per student	2014	2015	2016
Attainment 8	F+	E-	D-
Mathematics Element	E-	E-	E+
English Element	E	E	D-
Ebacc Element	G	F-	E
Other Element	E	E	C-





'New' Measures	2016 Proportion or Number	2015 Proportion or Number
Attainment 8 Average	4.1	3.0
Progress 8	-0.33	-1.03

The 'Floor Standard' for Progress 8 is -0.5

- On average, our students achieved a grade higher per subject compared to the previous year
- As an academy, the progress our students make is becoming more favourable in national comparisons

3 Year Trend



Believe, Belong, Achieve

PUPIL PREMIUM Comparisons		2014 2015		2016	Percentage improveme nt of 2016 compared to 2014 statistic
Capped APS	PP Cohort	172.6	195.9	269.4	56%
	Non PP Cohort	229.7	227.8	306.6	33%
Attainment	PP Cohort	2.6	2.9	4.0	54%
8	Non PP Cohort	3.4	3.4	4.7	38%





SEND COHORT	2014	2015	2016
5+ A*-G GCSE (inc. En & Ma)	18%	36%	81%
5+ A*-C GCSE	0%	0%	23%
Av Progress 8 score per student	-1.8	-1.1	-0.7





BBA Outcomes 2016

The upward arrows (\varnothing) indicate statistically significant improvements

KS4 performance summary

	Actual results		
	2014	2015	2016
Number of Pupils / % Matched	105	91	84
Attainment / Progress 8 (Overall)	2.8 👄	3.0	4.0⊜↑
Attainment / Progress 8 (English)	3.4	3.4	4.1⊜↑
Attainment / Progress 8 (Maths)	3.3	3.1	3.9⊖↑
Attainment / Progress 8 (EBacc)			3.6
Attainment / Progress 8 (EBacc) (pre 2016)	1.8	2.8⊜↑	3.6⊖↑
Attainment / Progress 8 (Open)			4.6
Attainment / Progress 8 (Open) (pre 2016)	3.7●	3.8	4.7⊜↑





Literacy

(September Test Results)

Percentage of students on or above expected reading

competency:

2016/17	BBA	ВА
Year 7	49%	79%
Year 8	42%	75%
Year 9	42%	85%
Year 10	41%	82%
Year 11	42%	80%





Literacy

- Academy-wide drive on Literacy and Oracy
- Literacy co-ordinator appointed at BBA
- All students being taught Oracy skills through Tutor Time
- Homework strategy to increase reading frequency
- Engagement with EIB 'Reading Recovery' secondary project





Literacy

- All students tested for reading age
- KS4 students engaged with 'Read to Achieve'
- Year 11 have ReadTheory online programme
- All KS3 students have timetabled 'Library Lessons'
- All KS3 students below expected reading competency receiving intervention





Outcomes 2016/17

- Uncertainty on Grading System for Maths & English
- Weaker cohort than last year
 - APS 3.5 below national average
 - Smaller cohort of 'High' KS2 Prior Attainers





Outcomes 2016/17

- Literacy and English strategies
- Improved leadership, expertise and intervention in Maths
- Engagement with examination boards, other schools and organisations to further understand new specifications and assessments
- English & Maths targeted student group strategies (including residential)
- Intervention and support in previously underperforming subjects
- Excellent Year 11 Leader
- Intervention programme for individual students





	2003	2007	2011	2012	2013	2017
Outcomes	4	3	4	4	4	2
Behaviour	3	3	3	4	4	3
Teaching	3	3	2	3	4	2
Leadership	2	3	2	3	4	2
Overall	3	3	3	4	4	2

'Good' as a 'Game-changer'



- Student admissions
- Staff recruitment
- Reputational benefits external view of us
- Our perceptions of ourselves

Change of Mindset



- Challenge [limiting] beliefs
 - About ourselves
 - About our students
 - About our intake/community



Culture

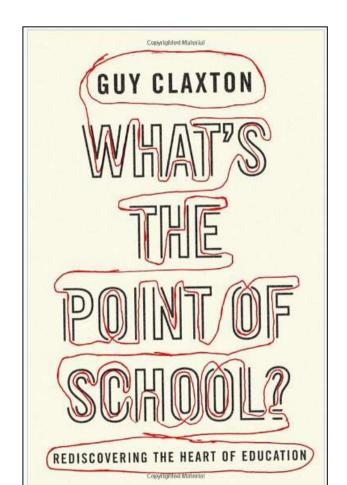


"The culture is not what we say we believe and value. It is what we act as if we believed and valued, day in, day out"

Guy Claxton

Quote





"The most powerful conveyors of cultural messages... are the adult role models that students see around them every day"

Guy Claxton